





Cost-optimized, Configure-free Gigabit Uplink PoE+ Switch for System Integrators.

Benchu group SP5200-24PFE2GE, an ideal Gigabit Uplink PoE Switch, provides a cost-effective advantage to local area networks of SMBs. Offering Layer 2 data packet switching and stable operation, this model also complies with IEEE 802.3at Power over Ethernet Plus (PoE+) at an affordable price.

By offering reliable switching technology and advanced networking features, the SP5200-24PFE2GE optimizes the installation and power management of network devices such as wireless access points, VoIP phones, and security cameras.

The SP5200-24PFE2GE is equipped with 16-10/100BASE-T Fast Ethernet ports and 2-10/100/1000BASE-T RJ45 with inner power system. Its 24 Fast Ethernet ports are integrated with an 802.3at PoE+ injector function. It offers a rack-mountable, safe and reliable power solution for SMBs deploying Power over Ethernet networks.

The PoE in-line power following the IEEE 802.3at/af standard makes the SP5200-24PFE2GE able to deliver 10/100M speed data and up to 30 watts of power per port to 24 PoE compliant powered devices (PDs) with a combined power output budget of up to 300 watts. Two 1Gb RJ45 ports for aggregation to the network core. The SP5200-24PFE2GE provides more flexibility in power requirement for all kinds of PDs with affordable installation costs.

## Highlights

The Benchu group Unmanaged PoE+ Switches provides a great value, By offering reliable switching technology and advanced networking features, the PoE+ switch optimizes the installation and power management of network devices such as wireless access points, VoIP phones, and security cameras. It also eliminates time and cost of deployment by integrating power and data switching into one unit and freeing network devices from restrictions of power outlet locations and the additional AC wiring.



### Key features include:

- Complies with IEEE 802.3af/at Power over Ethernet end-span PSE
- Up to 24 ports of IEEE 802.3af/802.3at devices powered
- Supports PoE power up to 30 watts for each PoE port, all power up to 280W PoE budget.
- Each port supports 52V DC power to PoE powered device
- · PD alive check function
- Auto detects powered device (PD)
- Circuit protection prevents power interference between ports
- Remote power feeding up to 250m
- Hardware-based 10/100Mbps and 10/100/1000Mbps auto-negotiation and auto MDI/MDI-X
- Flow control for full duplex operation and back pressure for half duplex operation
- Integrates address look-up engine, supporting 4K absolute MAC addresses
- · Automatic address learning and address aging

#### Build a future-proof network with BENCHU:

- Solid performance with non-blocking architecture, 4K MAC addresses, 10.8Gbps Backplane bandwidth, 6.55Mpps Switch Throughput
- Up to 24 ports of IEEE 802.3af/802.3at devices powered
- Distance Extended for Transmission of Power and Data to 250m
- Features port-based VLAN function that helps to prevent the IP camera's multicast or broadcast storm from influencing each other.
- PoE+ support on all ports, PoE power up to 30 watts for each PoE port

#### **Fast Access**

• The remote units provide the full line-speed forwarding capability. All ports support non-blocking data packet forwarding, providing users with high-speed access experience and meeting the requirements of high-bandwidth services such as HD video conferencing, online video, and large file download.

#### **BENCHU Quality and Reliability**

- · Low power consumption, fanless, high-strength metal casing.
- high redundancy design, providing a long termand stable PoE power output.
- CE, FCC, RoHS,CB.
- The user-friendly panel can show the device status through the LED indicator of PWR, Link.

### Easy operation and maintenance

- Hardware-based 10/100Mbps and 10/100/1000Mbps auto-negotiation and auto MDI/MDI-X.
- Flow control for full duplex operation and back pressure for half duplex operation
- Supports Energy-Efficient Ethernet (EEE) function (IEEE 802.3az)
- Rack mount installation, Silent Operation
- Plug and play, No configuration required

## Hardware at a Glance

FRONT					REAR	SIDE
Model Name	10/100Base-T RJ45 ports	10/100/1000Base-T RJ45 ports	PoE+ 802.3at Ports	Power Budget	Power Supply	Fans
SP5200-24PFE2GE	24	2	24 PoE+	300W	1 internal PSU, fixed	Fanless

## Performance at a Glance

Model Name	Packet buffer	Chip	Fabric	Switch Throughput@64bytes	MAC Address Table	Latency (Max Connection Speed)
SP5200-24PFE2GE	1.6MB	Realtek	10.08Gbps line-rate	6.5Mpps	4K	1G Copper: <3.35μs 1G Fiber: <2.5μs

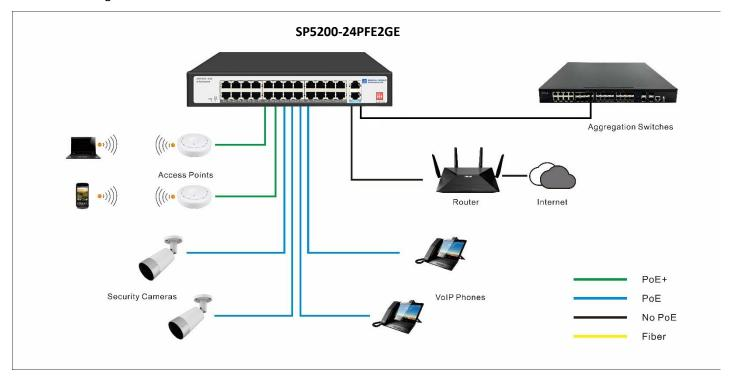
# Features and Benefits

Hardware Features		
100BASE-T Copper Ethernet PoE+ connections	Support high-density VoIP, Surveillance and Wi-Fi AP deployments, scal-able for future growth. Never face the risk of running out of PoE ports.	
1000BASE-T Copper Ethernet connections  1GBASE-X Fiber SFP ports	Two 1G RJ45 and one 1G SFP+ ports for aggregation to the network core. Support for Fiber and Copper modules.	
Great choice of PoE port counts and PoE power budgets that can adapt to the business's needs	180W PoE budget available across 16 – 10/100M PoE+ ports (802.3at) – Connect multiple power demanding devices to your network with a single wire for power and connectivity.	
Energy Efficient Ethernet (IEEE 802.3az)	Maximum power reduction for onging operational cost savings.	



## **Target Application**

### **Network Convergence**



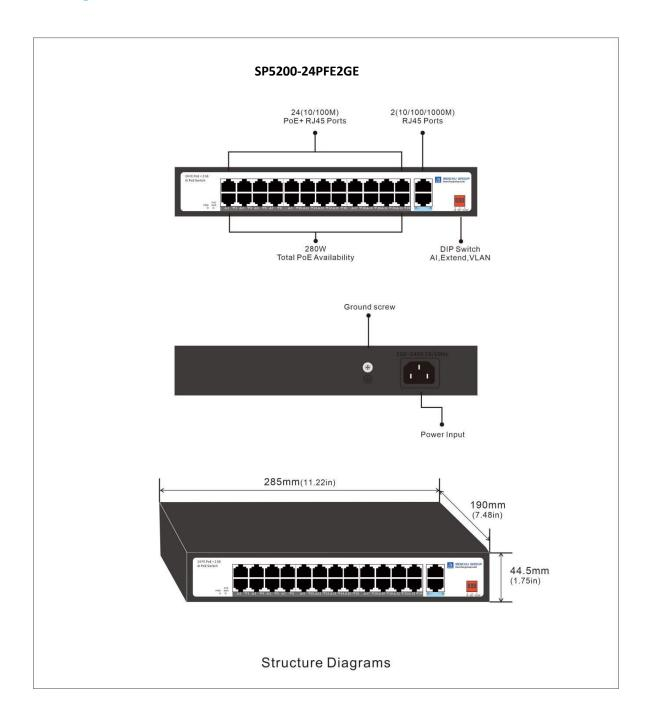
Within small and medium-sized organizations — especially in the hospitality, catering, education, and retail industries — there is growing deployment of VoIP phones, IP security cameras, video-over-IP endpoints, proximity sensors, LED lighting, secure access door locks, and other IoT devices. The dense proximity of these devices requires network switches capable of supporting PoE so a network manager can add power-hungry devices to the network with a single wire for power AND connectivity. Wave 2 802.11ac wireless access points and pan-tilt-zoom HD surveillance cameras with features such as night vision and built-in motion tracking also require PoE+ power (802.3at), increasing the power demands on PoE switches.

The new 16-port BENCHU GROUP PoE+ Switches support dense deployments of these modern high-power PoE+ devices. with enhanced performance and a focus on usability within commercial environments:

- 180W PoE budget across 16 x 100M PoE+ ports
- 2 x 1Gb RJ45 Ports and 1 x 1Gb SFP fiber ports for aggregation to the network core to facilitate users' flexible networking
- Comply with IEEE 802.3 af/at PoE power supply standard, automatically identify PoE equipment for power supply.
- PoE ports support priority mechanism. When the remaining power is insufficient, priority is given to ensuring the power supply of high-priority ports to avoid equipment overload.
- · Support non-blocking wire-speed forwarding.
- Plug and play, no configuration, simple and convenient.
- · Limited Lifetime\* Warranty, Tech support



# **Structure Diagrams**





Plus/PSE; ower over Ethernet
-)
ts (IEEE 802.3af); ts (IEEE 802.3at)
Speed)
5μs
μς



Altitude

# Datasheet | SP5200-24PFE2GE 100M PoE+ Unmanaged Switches with Gigabit RJ45 Uplink

IEEE Network Protocols	SP5200-24PFE2GE		
• IEEE 802.3 Ethernet	• IEEE 802.3af PoE		
• IEEE 802.3u 100BASE-T	• IEEE 802.3at PoE+		
• IEEE 802.3ab 1000BASE-T	• IEEE 802.3az Energy Efficient Ethernet (EEE)		
IEEE 802.3z Gigabit Ethernet 1000BASE-SX/LX	IEEE 802.3x Full-Duplex Flow Control		
Monitoring			
LEDs	Yes		
Per port	Speed, Link, Activity; PoE in different mode		
Per device	Power		
Physical Specifications			
Dimensions	285 x 190 x 44.5mm (11.22 x 7.48 x 1.75 in)		
Weight	1.9 kg (4.19 lb)		
Power Requirements	AC 100~240V 50/60Hz		
Power Consumption (when all ports used,	300W		
line-rate traffic and max PoE)	300 W		
Max power (worst case, all ports used, full	17W		
PoE, line-rate traffic) (Watts)			
Iddle power consumption (all ports link-down standby) (Watts)	12W		
Energy Efficient Ethernet (EEE) IEEE 802.3az	Yes (deactivated by default)		
Fan	Fanless		
Environmental Specifications			
Operating			
Operating Temperature	-20° to 50°C (-4° to 122°F)		
Humidity	90% maximum relative humidity (RH), non-condensing		
Altitude	10,000 ft (3,000 m) maximum		
Storage			
Storage Temperature	-20° to 70°C (- 4° to 158°F)		
Humidity (relative)	95% maximum relative humidity, non-condensing		

10,000 ft (3,000 m) maximum



#### **Electromagnetic Emissions and Immunity**

CE mark, commercial;

FCC Part 15 Class A, VCCI Class A;

Class A EN 55022 (CISPR 22) Class A;

Class A C-Tick;

Certifications EN 55024;

CCC;

47 CFR FCC Part 15, SubpartB, Class A ICES-003: 2016 Issue 6, Class A;

ANSI C63.4:2014;

IEC 60950-1:2005 (ed.2)+A1:2009+A2:2013 AN/NZS CISPR 22:2009+A1:2010 CLASS A

Safety

CB mark, commercial;

CSA certified (CSA 22.2 #950);

UL listed (UL 1950)/cUL IEC 950/EN 60950;

Certifications EN 60950-1: 2006 + A11:2009 + A1:2010 + A12:2011 + A2:2013 IEC 60950-1:2005;

(ed.2)+A1:2009+A2:2013; AN/NZS 60950.1:2015;

CCC (China Compulsory Certificate)

**Warranty and Support** 

Hardware Limited Warranty Limited Lifetime\*

Technical Support via Phone and Email\* Limited Lifetime\*

Limited Lifetime\* 24x7 Online Chat Technical

Limited Lifetime\*

Support Elimited Lifetime

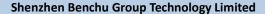
**Package Contents** 

Smart PoE Switch;

AC Power cord with C13 connector (localized to region of sale); All models

Brackets and screws for rack mounting;

User's manual



5F,Block5,GuangmingGu Industrial Park,Matian Villiage,

Guangming Disitrict, Shenzhen, China

Tel:+86-755 23246531 Email: sales@benchu-group.com www.benchu-group.com

C C



SP5200-24PFE2GE